# **Email bounce handling**

New in Tiki25. Leveraging rambomst/php-bounce-handler and Email filters, handle email bounces in Tiki: add system tracker to hold bounce information, add bounce handler lib, add sieve filters to check for bounces and add to bounce list in system trackers.

Initial commit: https://gitlab.com/tikiwiki/tiki/-/merge requests/1879

### What is bounce

A bounced email, or bounce, is an email message that gets rejected by a mail server. When an email bounces, it has for some reason not reached the intended destination.

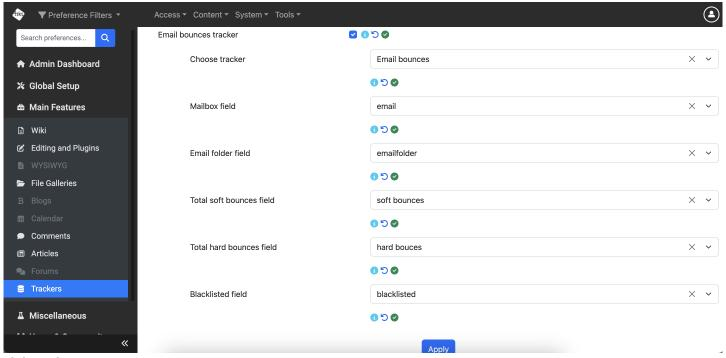
A bounced email can be either a hard bounce or a soft bounce. A hard bounce means that the email address is permanently unavailable and should not receive electronic mail. A soft bounce is temporary, and may be caused by server outages or a full inbox. Most email service providers will designate soft bounces as a hard bounce after three failed sends.

# How to configure

#### Step 1: Configure system tracker holding bounce information

Go to System-Trackers, access it from /tiki-admin.php?page=trackers and check Email bounces tracker then:

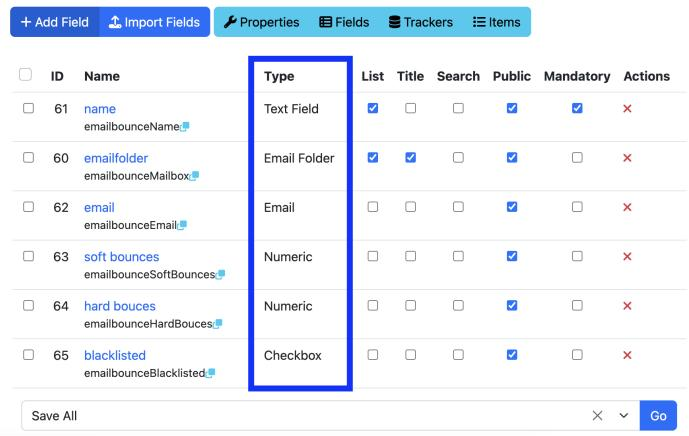
- Choose which tracker will store the bounced emails and statistics.
- Choose an email field that stores the email address that bounced.
- Choose an email folder field that stores the bounced messages read by Tiki.
- Choose a numeric field that stores the total number of soft bounces occured for an email address.
- Choose a numeric field that stores the total number of hard bounces occured for an email address.
- Choose a checkbox field that stores the blacklist state for an email address whether Tiki should skip sending emails to that email address or not.



click to enlarge

Create a tracker with these fields before

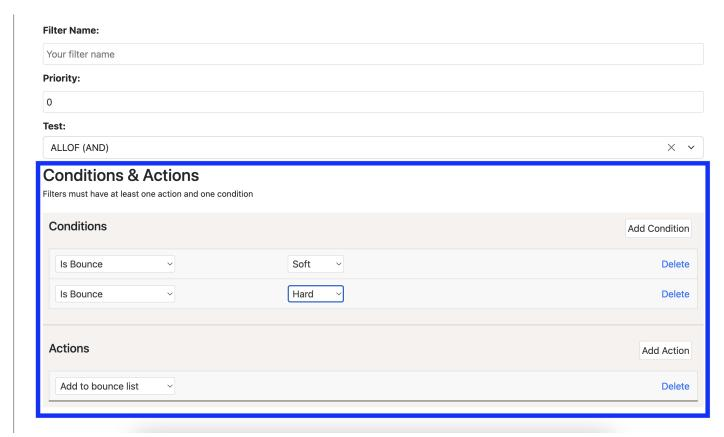
# Tracker Fields: Email bounces •



click to enlarge

### Step 2: Configure the filter

Go to Webmail, Click on **filters** in settings section then click on **add filter** and set other details of filter: name, priority and test. In the conditions & actions section, Add **is bounce** as a condition and select **type** of condition soft, is not soft, hard, not hard. Then click on add action and pick **add to bounce list** 



click to enlarge

## Step 3: Set up cron job

Finally add  ${\bf php}$  console. ${\bf php}$  sieve:filters command to Tiki Scheduler or a cron job

When these are configured and condition is met (using https://github.com/rambomst/PHP-Bounce-Handler/) item is created/updated in the bounce tracker, updating soft/hard bounce counts, the email added to the tracker email field (if configured)